

Project Roadmap and Checklist

IridiumAE.com

www.iridiumae.com

1. Summary Rapid Project Planning For the Research Phase

The #1 Project Problem

The #1 Problem is Projects Going Over Time and Over Budget.

On a daily basis, we see people moving projects into the design phase **before** the research is started. This is like a doctor starting surgery without a thorough diagnosis or trying to build a house on a bad foundation.

That is why we created the **Rapid Project Planning Pack.** Now, you have a simple process to help you move through the Research Phase.

If you follow this tool, you will reduce project risk and improve project design.

h Charlelist

Re s	search Checklist
	. RP3 Summary Sheet Ince you have ticked all the boxes below, you are ready to move to the Analysis Phase
	2. Building Project Roadmap Review the roadmap and identify where you are on your journey
	3. Building Experts Directory Directory of professionals who can help you at each stage of your design and building process
	4. Building Cost Estimator Simple do-it-yourself worksheet to estimate your building project
	5. FAQs & SAQs Frequently asked questions and should-ask questions you need to know about working with an architect
	6. Myth & Reality Some things architects do outside design to complete a project
	7. How To Create A Design Brief Using Only 7 Questions

Contact your shortlisted architects to start your process

8. Readiness Slider

Gauge of how ready you are to move to the Design Phase

"If I had six hours to chop down a tree, I'd spend the first 4 sharpening the axe" - Abraham Lincoln



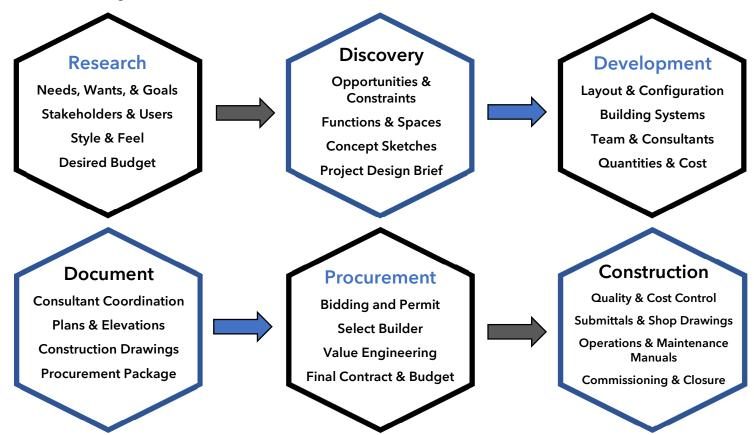
2. Project Roadmap

Major Steps Required for Designing and Building Your New Home

The Roadmap

This is important ... please read carefully.

Right now, you should be in the **Initiation Phase**. This is where you review and finalize your notes on what you are going to realize. At the point you want to get serious, you will want to check the feasibility of your ideas and build on that understanding. If you work with me, we will move to the **Discovery Phase**, research, and build a **Project Design Brief** to eliminate assumptions, identify constraints and find the best options. Your copy of the **Design Brief** can be used by me or any other architect that will ensure you reduce project risk and get the best options for your site and budget.



The process and teamwork defined in this roadmap creates the energy and synergy to make projects enjoyable and successful. As your project reaches completion, we will make an assessment, evaluate the lessons learned and integrated improvements into the process. Your positive review and referrals will help build our practice.

When you are ready to bring your project to life, email or call us >> (801) 974-5101 Kim@iridiumae.com Voww.iridiumae.com

3. Project Expert Directory

Our Personal Directory of Trusted Professionals

Who Are These Experts?

Understanding WHAT to do is one obstacle and working out WHO can help you is another.

On a daily basis, our team receives requests for us to recommend design professionals. To make this process easier, I have listed some of the design professionals that we trust and use for specific types of projects. Not only do they do a great job, but they provide excellent advice, as well. These are the experts we trust explicitly.

If you have other questions about your project, don't hesitate to reach out to me. If I can't answer your question, then I'll direct you to someone who can.

	Profession	Name	Company	Contact Details
0	Lead Architect	Kim Mangum	Iridium AE	(801) 974-5101 kim@iridiumae.com
0	Lead Structural Engineer	Garrett Jenkins	Iridium AE	(801) 974-5101 garrett@iridiumae.com
0	Lead Designer	Carolyn Hansen	Iridium AE	(801) 974-5101 carolyn@iridiumae.com
a	General Contractor	Greg Moffit	Moffat Construction	(801) 851-0606 greg@moffatcompany.com
0	Electrical Engineer	Arlen Kingston	AAA Security	(801) 534-7508 arlen@aaasecurityco.com
0	Mechanical and Plumbing Engineer	Jeff Brown	JTB Engineering	(801) 849-8590 jeff.brown@JTBEngineering.net



The most dreaded of every other profess will my project cost	uestion onal hates has got to '? variables that a defini	be, 'how much	The problem is that this question is VERY important. No one can proceed if they don't have a ball-park estimation of cost. With the current disruptions in the world economy, these numbers can vary widely in short periods of time			
Even worse, the consequences of trying to answer and risk giving 'bad advice' will have most experts running away to avoid the question. New Home Cost Estimator			This guide will help you to determine an <u>estimate</u> of overall project costs. Your actual number may be more or less, but it can be helpful to see an estimated figure. Estimate Your Cost			
Style	Standard	Medium	Luxury	Area	Cost	
Cost Per Sq Ft	\$200	\$250	\$300			
1000	\$200,000	\$250,000	\$300,000			
2000	\$400,000	\$500,000	\$600,000			
2000		\$750,000	\$900,000			

4. Building Cost Estimator

Cost Per Sq Ft \$200 \$150 \$250 1,500 \$225,000 \$300,000 \$375,000 5,000 \$750,000 \$1,000,000 \$1,250,000 20,000 \$3,000,000 \$4,000,000 \$5,000,000

For a detailed project cost assessment, email m kim@iridiumae.com



5. Questions to Ask When Hiring An Architect, It's Helpful To Have A Process To Make Sure You Get The BEST Person For The Project

Asking The Right Questions

Although extensive schooling and training are required for all architects, that doesn't mean all architects are created equal.

Finding the RIGHT architect for you depends on several factors, including: <u>personality, design style</u>, <u>building for taste or to make money</u>, <u>budget and</u> <u>even whether your project requires a specialist</u> <u>skill set</u>. Choosing the right architect can mean the difference between an enjoyable experience and one plagued with problems and hassles the whole way through once a project moves into the **Construction Phase.** How will your project go?

The questions are the answer ...

a	What unique value do you have for our specific type of project?	D	How would you like me to share my ideas, images, needs, wants and research?
0	How can you add value to our home so that we maximize the return on investment when/if we sell?	0	What can I do to help you deliver the best work for us?
a	Do you offer a pre-design analysis service (Project Design Brief) to help move us safely and efficiently towards the design phase?	0	Do you have a team game plan that outlines how we will all successfully work together, even under pressure?
0	What are the specific challenges for our type of project and how have you overcome these in the past?	0	Will you run the tender process to find and select the best construction team?
0	If my budget, timeline and scope of project are unrealistic, will you let me know?	0	What educational material do you provide so we can understand the requirements of our specific type of project?

A great architect is your Designer, Advocate, Teacher, Project Leader, and Coordinator

Hiring the Right Architect is the single most important decision to make on your project.



An architects' role is a lot larger than most people realize. When an architect manages your project, they ensure that every part of the process below (and more) is handled to ensure that the biggest investment in your life or career is safe and secure.

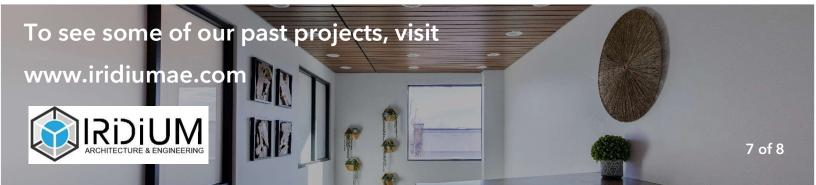
Myth	Reality
Sketches design that a builder uses.	Checking the site or building and, in particular, any views or access issues that may direct what or where you may build.
	Ensuring Compliance with building and safety regulations, local planning regulations and restrictions. Depending on the project, there may be laws surrounding the preservation of the local environment or any historic parts of a building.
	Leadership - heading up the team of professionals who will work on this stage of the project including builders, tradespeople, engineers, designers and financial professionals.
	Construction documentation - translates the design into instructions and technical specifications for contractors and construction experts. Ensures those specifications are met.
	Project management - site visits and meetings, overseeing the construction and validating quality of work, negotiating with contractors and dealing with and resolving any problems that arise.



7. How to Create a Design Brief Using Only 7 Questions "Focusing is about Saying No."- Steve Jobs

Alice: "Would you tell me, please, which way I ought to go from here?" The Cheshire Cat: "That depends a good deal on where you want to go." Alice: "I don't much care where." The Cheshire Cat: "Then it doesn't much matter which way you go." The method below is our famous 7 Question design brief creator. You can request a more detailed, but equally simple, guide by visiting www.designmyspace.com.

	Your Question	Answer
1	Outline your current situation?	
2	How do you live and work? Is that changing or about to change?	
3	What will you need to see to know your project has been a dramatic success?	
4	How do you want to FEEL as you move through your new space?	
5	Who are the important people this project needs to be designed for?	
6	What are the budget, timeframes, and boundaries we need to work within?	
7	What does this project really mean to you?	



8. Readiness Slider

Are You Ready To Move To The Design Phase?

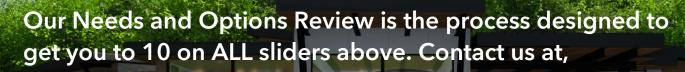
Do You Need An Architect?

This exercise allows you to assess how ready you are to move to the **Design Phase**. If you are not close to 10 on ALL scales, then it's best to seek help from an expert to do this research. If you rush into the design phase without this information available, you'll run the risk of making too many assumptions, which is the # 1 reason projects go over budget and over time.

"Measure twice, cut once," Builders Mantra

Question	Slider (0-10, zero = low, 10 = high)
On a 1-10 scale, how clear are you on exactly what you need?	1 2 3 4 5 6 7 8 9 10
On a 1-10 scale, how aware are you of all the various options your site will accommodate?	1 2 3 4 5 6 7 8 9 10
On a 1-10 scale, how confident are you that you are aware of all the legal requirements?	1 2 3 4 5 6 7 8 9 10
On a 1-10 scale, how aware are you of the process you will need to have in place to get the project completed on time and on budget?	1 2 3 4 5 6 7 8 9 10
<u>On a 1-10 scale</u> , how confident are you that you that you that your budget will achieve your needs?	1 2 3 4 5 6 7 8 9 10
Give yourself a current overall rating for readiness.	1 2 3 4 5 6 7 8 9 10

Don't worry if you are not at 10 on all scales yet. The <u>Needs and Options Review</u> process, part of the Design Brief Discovery Phase, allows you to fill in the knowledge gaps and gets you ready to move to the **Design Phase**.



(801) 974-5101 kim@iridiumae.com

www.iridiumae.com